
Feed Roll Cleaning Kit





The purpose of the instructions is to provide a step by step procedure to **correct a paper feed problem.** Read all the instructions before performing this procedure.

Contents of kit:

Feed Roll Cleaning Pad

· Repair Instructions

CUSTOMER PREPARATION:

• Unpack the repair kit and read the Repair Instructions.

NOTE: Good lighting is required in order to see inside the WorkCentre 450c / 450cp



Check off the box after each Step is completed.

- Remove all paper and the clear plastic Printer
 Output Tray in front of the paper tray. (See Figure 1)
- 2. Insert approximately a ¼ inch thick stack of 20 lb. paper (measure it) into the Paper Tray.
- 3. Insert the Feed Roll Cleaning Pad (provided in Kit) in front of the paper stack (Long-Edge-Down) with the green side (coarse side) facing out.

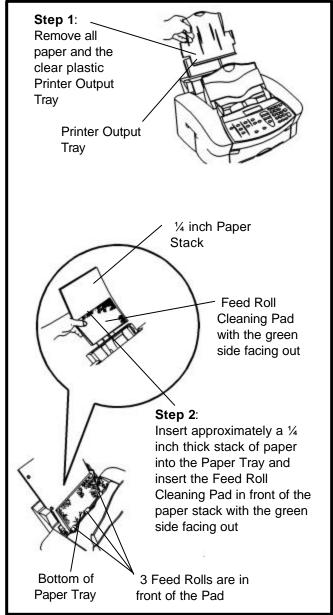


Figure 1. Inserting the Feed Roll Cleaning Pad into the Paper Tray

(continued)

709P00850 Rev A March 2000

Feed Roll Cleaning Kit

- 4. Press the **Feed** button for approximately one second and release (See Figure 2). This will engage the feed rollers for a short period of time and allow the Feed Roll Cleaning Pad to clean and restore the surface texture of the feed rollers. Repeat this process approximately 10 times.
- 6. Reverse the Feed Roll Cleaning Pad in the paper Tray (long edge down) with the white side facing out.
- 7. Press the **Feed** button for approximately one second and release. This will allow the Feed Roll Cleaning Pad to clean off the residue. Repeat this process approximately 5 times.
- 8. Remove the Feed Roll Cleaning Pad with the ¼ inch stack of paper and insert fresh 20 lb. paper. Insert the Printer Output Tray and make a print.

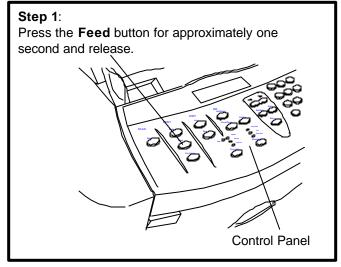


Figure 2. Pressing the Feed Button

This completes the Instructions.



Any Questions? Call:

1 - 800 - TEAM XRX (1 - 800 - 832 - 6979)

HINT: It would be a good idea to save the contents of this kit for future use if the Feed Rolls become contaminated again.

Xerox Corporation Global Knowledge & Language Services 800 Phillips Road - Bldg. 845-17S Webster, New York 14580-9791 USA

©2000 Xerox Corporation. All rights reserved. Printed in the United States of America XEROX®, The Document Company ®, the stylized X and the identifying product names and numbers herein are trademarks of XEROX CORPORATION.

Thank You for choosing

The Document Company XEROX

709P00850 Rev A March 2000